


INVACARE® MATRX®

LIBRA® cushion





The Invacare® Matrx® Libra® Cushion — The complete solution is designed with the highest level of skin protection, positioning and adjustability for unique user needs. It is specially contoured to provide balance and stability to the pelvis, optimizing body function. Recommended for all users including those at highest risk of skin breakdown.

Outer Cover - Moisture resistant, high stretch, breathable Startex[™]. Hook and loop fastener strips, lifting strap, convenient zippered side pocket with easy pull zipper tab. Optional Spacetex 4000U™ cover available for extra breathability.

Inner Liner - Highly flexible Platilon liner provides an extra layer of moisture protection.

Fluid Sac – Dual layer, sealed compartments for maximum protection around boney prominences. Non-temperature sensitive, no kneading or maintenance required.

Ab/adductor contour promotes comfortable midline

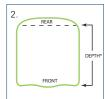
leg position

Foam Base - Anatomically contoured to optimize pelvic support and positioning. High resilient foam made with Ultra-Fresh[™] anti-microbial and odor protection.

Pre-ischial contour prevents sliding to reduce shear Trochanteric shelf promotes level pelvis, lateral stability Extended rear cushion radius helps prevent posterior

Waterfall front edge accommodates tight hamstrings, foot propulsion





1. Modification

Leg length discrepancy cuts and depth reductions available, outer cover tailored to fit.


2. Actual cushion depth is 11/2" longer than stated depth due to rear cushion radius.

Libra Fit Kit Accessories: Designed to enhance immersion, correct or accommodate orthopedic issues.





Creates extra depth of contour for enhanced ischial relief



Anterior Seat Wedges

Enhances pre-ischial contour to prevent sliding



Fluid Supplement

Unique strap attachment for targeted application



Tapered Wedges

Enhance adductor support, address pelvic rotation/obliquity



Hemi Wedge

For accommodation of hip flexion limitations, foot propulsion





Abductor

To promote midline leg position















Model #	Width	Depth	Height at Abductor/Adducto	Height at Leg or Trough	Product Weight	Weight Capacity	Limited Warranty
LC (Standard)	14" - 20"	14" - 20"	3.35"	2.35"	4.0 lb. and up	300 lb.	3 Years
LC (Heavy-Duty)	21" - 24"	18" - 22"	3.60"	2.60"	4.0 lb. and up	500 lb.	3 Years



www.invacare.com

USA

One Invacare Way Elyria, Ohio 44035-4190 (800) 333-6900

Canada

570 Matheson Blvd. E. Unit 8 Mississauga, Ontario L4Z 4G4 Canada (800) 668-5324

Motion Concepts

www.motionconcepts.com

700 Ensminger Rd., Suite 112 Tonawanda, NY 14150 (888) 433-6818 Fax: (888) 433-6834

Canada

84 Citation Dr., Unit 1-7 Concord ON L4K 3C1 (866) 748-7943 (905)-695-0134 Fax: 905-695-0138

© 2015

Invacare Corporation. All rights reserved. Trademarks are identified by the symbols ™ and ®. All trademarks are owned by or licensed to Invacare Corporation unless otherwise noted. Matrx is a registered trademark of Motion Concepts, Startex is a registered trademark of Star-Tex Corporation Spacetex 4000U is a trademark of FR Systems International. Ultra-Fresh is a trademark of Thomson Research Associates Specifications are subject to change without notification Form No. 14-399 141144

